Quarterly Update - Q2 2025

Protea Fund

Veritas Core Equity with Fixed Income

30 June 2025





Protea Fund – Veritas Core Equity with Fixed Income

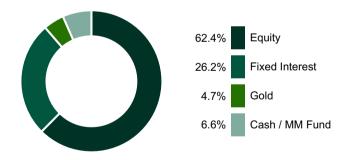
Performance	Last 12 Last Last					Since 31 Dec	Investment Mandate	
	Q2 2025	YTD		3 years		2018 ¹	·	To protect our clients' assets and grow them
Protea Fund - Veritas CEFI (Acc) ²	-1.5%	-3.1%	1.6%	20.9%	36.7%	63.9%		well above inflation over the long-term
UK CPI +3% ³	2.4%	3.8%	6.5%	23.2%	43.7%	50.8%	Risk Profile	Risk Profile Medium risk with a strategic asset allocation
UK CPI ³	1.7%	2.4%	3.5%	14.0%	27.8%	29.6%	65% in equities and 35% in cash/bonds	
Peer Group ⁴	3.0%	1.3%	3.8%	18.3%	26.7%	39.4%		
MSCI AC World Equity Index (£)5	5.0%	0.6%	7.2%	43.2%	71.0%	109.1%		
FTSE All-Share Index (£) 5	4.4%	9.1%	11.2%	35.5%	67.3%	64.4%		
Inv. Grade Corporate Bonds (1-10Y) ⁵	2.7%	3.9%	7.1%	14.0%	6.4%	15.5%		

Equity sectors ⁶	% Weight	Names
Information Technology	15.8%	Accenture, Amphenol, Cadence Design Systems, Intuit, Keyence Corp, Microsoft,
		Synopsys
Health Care	12.4%	Align Technology, Intuitive Surgical, Labcorp Holdings, Roche, Sonova, Thermo Fisher
		Scientific, UnitedHealth Group
Industrials	11.4%	AMETEK, Automatic Data Processing, Broadridge Financial Solutions, Bunzl, Experian,
		RELX
Financials	11.2%	Fiserv, London Stock Exchange Group, Marsh & McLennan, Mastercard
Consumer Discretionary	5.8%	Amazon, Next, Tractor Supply
Materials	2.7%	Avery Dennison, DSM-Firmenich
Communication Services	s 1.7%	Alphabet
Consumer Staples	1.5%	Kerry

Fund Performance figures are in Sterling, total returns with net dividends reinvested. Performance since month of inception. Protea Fund returns are net of all fees and costs. UK CPI are the most recent figures at the time of publication and obtained from external sources. UK CPI +3% figures are calculated internally using methodology that may differ from external counterparties.

4The ARC £ Steady Growth Index initial estimates are subject to revision. SAII Indices are gross of fees. Where shown Inv. Grade Corporate Bonds (1-10Y) refers to BofA ML index. Global Industry Classification Standard (GICS®), as determined by MSCI Inc. and S&P Global Market Intelligence, is used for sector classification of the securities and is shown only for comparability purposes. Source: Pictet, Bloomberg, Factset. All figures are unaudited and subject to change. Totals may not add precisely due to rounding.

Asset Allocation (% of Portfolio)



Morningstar ESG Risk Rating™



Out of 8,559 Aggressive Allocation funds as at 30 June 2025. Based on 99% of eligible corporate AUM and long positions only. Sustainalytics provides company-level analysis used in the calculation of Morningstar's Historical ESG Risk Score.

Quarterly Update

Investment commentary

Operationally, most of the companies in the fund are performing well. 83% beat earnings expectations in the quarter against 58% for the wider market. This is in line with their track record of strong delivery against expectations over the past decade. Indeed, over the past three months, more stocks in the fund have gone up than down in local currency terms. This is typically a recipe for good performance but, if we think of the fund as a weighing scale, negative performance from three larger positions outweighed the positives. This was compounded by a weaker US dollar reducing the sterling value of US-listed companies. Over the quarter the fund fell by 1.5%.

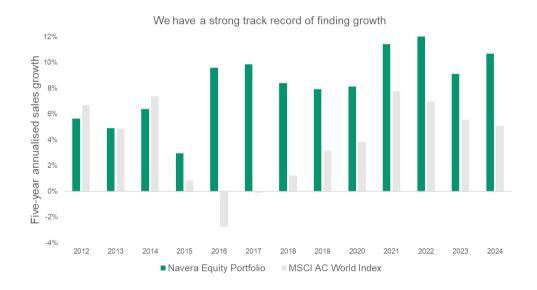
When running a focused fund, periods when performance diverges significantly from that of peers and market indices are to be expected. The fund holds around 30 of the 2,500 stocks in the MSCI All Country World Index which we have selected to provide our clients with inflation-plus returns. At times we have delivered outperformance by being different to the market but, by the same token, we have also experienced some periods of underperformance. There are always lessons to be learned along the way. Short-term share price reactions can be painful and strong business fundamentals are not always appreciated by the market, but they should be reflected in share prices over the long run.

The latest earnings season was challenging for three of our larger fund holdings in particular, with some outsized reactions to company results and outlooks. We saw notable moves in the share prices of **Bunzl**, **UnitedHealth Group** and **Fiserv**, companies that have served us well historically. The issues they face are fixable but we are keeping a close eye on their managements' progress in addressing them.

Elsewhere, we continued to see good results and operational performance. **Next** reported strong sales growth, despite a tough consumer backdrop. **Intuit** decisively exceeded expectations across all segments and **Amphenol** and **Cadence Design Systems** continue to benefit from capex spending on Al and datacentres.

Experian passed the significant milestone of having 200 million consumers using its platforms to access services and products such as identity protection, loans and car insurance.

We have strong evidence that the highest-quality companies, with structural growth, barriers to entry and excellent management teams will deliver growth ahead of inflation for our clients. As the chart below shows, we have a long track record of finding companies that can provide compounding growth to meet our clients' investment objectives. The graph demonstrates how our portfolio companies have demonstrated consistently higher revenue growth than that of the broader market.



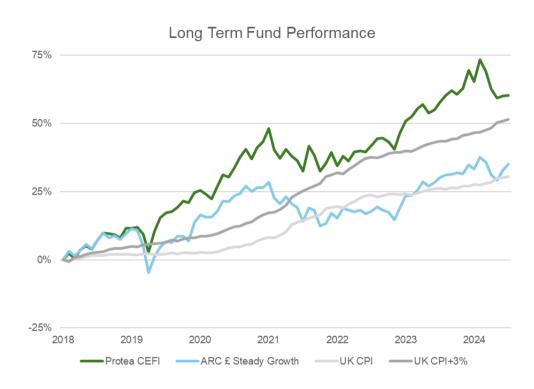
Quarterly Update

Our approach is global but the kinds of businesses we seek exist predominantly in the US. With this comes exposure to the US dollar – although many of our companies also receive a substantial portion of their revenues from outside the US. For the fund, a weaker US dollar has an immediate negative effect on the value of US-listed investments, which has been painful this quarter. What takes longer to materialise is the positive impact of our US companies' non-US earnings. **Accenture's** recent results noted that it will receive a tailwind from its overseas earnings, in contrast to its consistent currency headwind of the last five years. Given that 50% of our US companies receive more than 50% of their revenues from overseas, we can expect more such announcements.

We are no strangers to navigating periods of disruption and abrupt change. This is why we invest as we do, seeking companies that provide solutions to long-term problems – and consequently benefit from inevitable demand. The rise of populist leaders, geopolitical jockeying and market gyrations are, at root, symptoms of a crisis of economic growth. The world's workforce is shrinking and a technological shift is needed just to maintain (let alone increase) economic growth. The resulting pace of innovation is blistering: up to 30% of **Microsoft's** code is now written by Al. In the UK, the NHS is also automating, with plans to increase robotic surgeries from 70,000 to 500,000 per year by 2035. They will be buying more da Vinci surgical systems made by **Intuitive Surgical**.

The world has changed, and sources of growth may be scarcer. Yet reliable growth is exactly what investors need if they are to keep ahead of inflation. Our solution is to find companies that benefit from inevitable demand because they are addressing some of the world's most pressing problems.

We continue to deliver on our inflation-plus performance objectives. Looking forward, we have confidence in our approach and ability to repeat our long-term track record – finding high-quality companies that are solving some of the world's largest problems and investing in them at attractive valuations. We have been through periods like this before, and our team is working hard to ensure that long-term returns above inflation continue to be delivered.



Performance

With performance where it is, our focus is understandably on what hasn't worked this quarter. Profit warnings from **UnitedHealth Group** and **Bunzl**, and uncertainty over the outlook for **Fiserv** saw sharp share price corrections. These companies were among our larger positions, and this weighed on overall performance. Across the broader fund, however, we continued to see excellent results and operational performance, with significant rises in the share prices of **Microsoft**, **Amphenol** and **Intuit**.

Quarterly Update

- + Intuit's investment in technology is making it easier for more people to adop do-it-yourself accounting, tax returns and sales & marketing campaigns. The company beat expectations across all areas in its latest results, with outstanding growth of 47% in its TurboTax Live and 31% in its Credit Karma businesses. The company has increasing confidence that its QuickBooks accounting software can penetrate the lucrative market in medium-sized companies.
- UnitedHealth Group's difficulties stem from a rare operational error in pricing new business, compounded by management changes and negative press coverage. We have carried out an in-depth review of our investment case and believe that the company's issues can be remedied but this will take time.

Non-equity holdings

The fund's non-equity holdings have continued to provide a buffer against equity market volatility. Following further strong performance from gold, we trimmed the fund's exposure. Gold holdings are now hedged to GBP. We hold gold as a true diversifier and want to minimise the effect of currency fluctuations on its ability to perform this role.

We maintain a 'safety first' approach in the bond component of the fund that focuses on high-quality, shorter-term bonds that provide a stable source of income and above-inflation yields. At a time when the levels of government debt on both sides of the Atlantic are increasingly being questioned, our preference for shorter-dated bonds continues to serve the fund well. With a weather eye open for a potential resurgence in inflation, we also keep a portion of the fund in inflation-linked bonds.

Transactions

We topped up **Keyence Corp** and **Experian**. Keyence Corp is a world leader in machine vision and industrial sensors. The number of robots per employee is set to grow at 10% per annum this decade, but growth in demand for vision systems will be double that. Experian has highly diversified revenue sources, including fraud, health and personal identity management, and debt collection. These have

enabled it to deliver consistent growth through both the credit crisis and the pandemic.

We sold **Adobe**. The stock has performed well since we added it to the fund in 2022, but the rapid development of generative Al makes it difficult to assess whether Adobe will ultimately be the disruptor or disrupted. The journey from here looks much less predictable than it did.

We initiated a position in information services company **RELX**, a global provider of data and analytical tools with a front-footed approach to integrating Al tools. RELX benefits from structural demand for more data and analytics across a range of industries such as insurance, legal, scientific research and healthcare.

Portfolio activity – engagement

Our 2024 <u>Climate Report</u> is now available, with examples of our work with companies to help reduce emissions and improve resilience to extreme weather events.

Top 10 Equity Holdings

Holding	% Weight
Experian	3.3
London Stock Exchange Group	3.0
Microsoft	3.0
Mastercard	2.9
Marsh & McLennan	2.7
Intuit	2.6
Fiserv	2.6
Synopsys	2.5
Tractor Supply	2.4
Accenture	2.3
Top 10 Equity Total	27.3

Important Information

Fund manager	Navera Investment Management Limited
Ongoing charges	0.75%
Inception date	14th December 2018
Fund size	GBP 723.6m
Pricing	Daily
Base currency	GBF
Fund type	UCITS
Structure	SICAV
Domicile	Luxembourg
Tax status	UK Reporting Fund
SFDR classification	Article 8
Custodian bank	Pictet & Cie (Europe) SA
Dividend paid	January / July
Previous dividend rate (July 2024	4 / January 2025) GBP 0.93 / 1.00
ISIN (Dis/Acc)	LU1883344829 / LU1883345123

Navera Investment Management Limited

Riverside House, 2a Southwark Bridge Road, London, SE1 9HA

Switchboard: + 44 20 3740 8350

Authorised and regulated by the Financial Conduct Authority

Registered in England & Wales. Reg. No: 12516583

www.naverainvestment.com

Navera Investment Management Limited is authorised and regulated by the Financial Conduct Authority in the conduct of its investment business. It is registered under number 923827. For more information click on www.fca.org.uk. Navera Investment Management Limited is a discretionary investment manager and does not offer investment advice; and no information contained within this document should be construed as such. If you are in doubt, you should seek advice from a financial adviser.

Disclosure

Investors should consult the KIID and fund prospectus before making any purchase. They can be downloaded from www.naverainvestment.com/fund-library/.

Past performance should not be seen as an indication of future performance.

The value of investments and the income from them may fluctuate and are not guaranteed. Investors may not get back the whole amount they have invested.

Changes in rates of exchange between currencies may cause the value of investments to diminish or to increase.

Reliance should not be placed on the views and information in this document when taking individual investment and/or strategic decisions. Opinions, estimates, forecasts, projections and statements of financial market trends are based on market conditions at the date of the publication, constitute our judgment and are subject to change without notice. There can be no guarantee they will be met. This is a marketing communication according to ESMA guidelines. For more information please refer to our fund library on our website.

The Protea Fund - Veritas Core Equity with Fixed Income does not have a sustainability investment objective.

Sources

MSCI: The MSCI information may only be used for your internal use, may not be reproduced or redisseminated in any form and may not be used as a basis for or a component of any financial instruments or products or indices. None of the MSCI information is intended to constitute investment advice or a recommendation to make (or refrain from making) any kind of investment decision and may not be relied on as such.

London Stock Exchange Group plc and its group undertakings (collectively, the "LSE Group"). © LSE Group 2025. FTSE Russell is a trading name of certain of the LSE Group companies. "FTSE®" is a trade mark of the relevant LSE Group companies and is used by any other LSE Group company under license. All rights in the FTSE Russell indices or data vest in the relevant LSE Group company which owns the index or the data. Neither LSE Group nor its licensors accept any liability for any errors or omissions in the indices or data and no party may rely on any indices or data contained in this communication. No further distribution of data from the LSE Group is permitted without the relevant LSE Group company's express written consent. The LSE Group does not promote, sponsor or endorse the content of this communication.

Morningstar®. All rights reserved. The information contained herein: 1) is proprietary to Morningstar and/ or its content providers; 2) may not be copied or attributed; and 3) is not warranted to be accurate, complete or timely. Neither Morningstar nor its content providers are responsible for any damages or losses arising from any use of this information. Past performance is no quarantee of future results.

This fund and FundPartner Solutions (Europe) S.A are authorised and regulated by the Commission de Surveillance du Secteur Financier (CSSF).